







c-tourer coachbuilt Lightweight

3-13

The c-tourer Lightweight models impress with their short vehicle lengths of up to 7 m, their perfect handling and their amazingly light own weight. Thanks to the Carthago lightweight construction technology, they are ideal for certification within the 3.5 t weight class







c-tourer coachbuilt Comfort

3-13

If certification within the 3.5 t weight class is not essential and comfort is more important than weight, the c-tourer Comfort models offer the right solution







chic c-line coachbuilt

14-21

The fascination of the Carthago Premium Class: elegance, comfort and extravagance







Hints and additional equipment information 21-22 **General notes** 22 **Footnotes** 23



The sophisticated all-rounder

Lightweight models with short vehicle lengths for the requirements of the 3.5 t weight class and comfort models with a gross weight of up to 4.5 t

The lightweight class



- · Ready to drive from just 2,935 kg
- · Practically-orientated payload, also in the 3.5 t weight class
- · Further weight reduction of up to 22.5 kg possible with optional 16-inch aluminium wheels and lithium-ion battery

Double floor with huge, heated storage compartment:



- · Usable height of up to 55.5 cm
- · Exterior access via several large hatches. Convenient interior access via the seat bench cover of the L-shaped lounge seating area and the large living area floor hatch
- · Large, central through-loading space (interior height 22 cm), with extra-low double floor storage compartment (usable height 46 cm), also conveniently loadable from the outside through the XL habitation door via a large, self-supporting living area floor hatch
- · Entire double floor heated with climate storage function

Carthago special AL-KO low frame as standard:



· Permissible gross weight 3.5 t to 4.5 t



Carthago body concept for Liner premium class:



- · High-stability chassis connection using frame members (roof-wall / floor-wall)
- · Entirely wood-free construction with water-repellent RTM hard foam insulating core
- · Interior walls and inside of roof made from aluminium
- · Micro-fibre wall covering

I ■ Base vehicle

- · Daytime driving light integrated in the headlight
- · Driver/passenger airbag 11
- · Mud flaps on the rear axle
- · Fix & Go repair kit

Fiat Ducato with AL-KO low frame Carthago special light

- · Engine: 2.2 I diesel Multijet 3 with Adblue (19 I), 140 HP / 103 kW, 4 cylinders, 350 Nm, Euro 6d Final, 6-speed gearbox, front-wheel drive
- · Start / Stop system
- · Fuel tank 90 l
- · Side wind assistant, cruise control, ABS, ESP, ASR, electric immobiliser, Hillholder, Hill Descent Control, Traction Plus, trailer stability control, collision braking system 65)
- · Manual air conditioning system
- · Cup holder

Mercedes-Benz Sprinter with AL-KO low frame Carthago special light

- · Engine: 2.0 I diesel with Adblue (22 I), 150 HP / 110 kW, 4 cylinders, 330 Nm, Euro VI e, 6-speed gearbox, front-wheel drive
- · 16-inch steel wheels
- · Fuel tank 65 l
- · Keyless Start incl. Start/Stop button
- · Side wind assistant, Hillholder, ABS, ASR, EBV, ESP
- · Lane departure assistant with acoustic warning signal
- · Driver and passenger cup holders, glove compartment at passenger side
- · Hinged lid for storage compartment
- · Automatic driving light control
- · Mercedes-Benz emergency call system, breakdown management
- · Chassis battery 12 V / 92 Ah
- · Wiring (cable set) for habitation door central locking system
- · Electric warm air auxiliary heating in driver's cabin

Liner premium-class body construction

- · 10-year leak proof guarantee
- · Wood-free bodywork with GRP roof and floor covering
- · Roof/wall connection via curved roof and frame member
- · Roof system rails at side with rainwater deflection function
- · Side and rear walls with aluminium on the interior and exterior · RTM hard foam insulating core in roof, floor and side wall
- · Floor to side wall connection using aluminium frame members bonded over the entire surface with additional cold stop
- · Total wall and roof thickness, 38 mm
- · Exterior hatches made from the original side wall material "Carthago
- · Internal/external flap seal, outer seal as water spray protection
- Exterior hatches and habitation door with internal hinges
- · Segmented side skirts made from aluminium profile
- · 4-part rear frame with separate rear bumper
- · Carthago rear lights with Carthago "C" branding in LEDs
- · Seitz S4 main cabin window, double frame with insulated glazing and no thermal bridge, insect screen roller blind and pleated blackout blind
- · LED exterior light above habitation door with rain deflector
- · Electrically extendible habitation door entrance step incl. warning buzzer

Driver's cabin

- · Bumpers and side attachments lacquered in same colour as vehicle
- · Radiator grille design with chrome elements (Mercedes-Benz)
- · Radiator grille with Carthago lettering (Fiat)
- · T-pod in GRP
- · Driver's cabin doors with central locking and electrically operated windows at driver and passenger sides
- · Aguti comfort seats at driver and passenger sides in same material as living area, rotatable, upholstered armrests (Mercedes-Benz)
- · Comfort seats at driver and passenger sides in same material as living area, rotatable, upholstered armrests (Fiat Ducato)
- · Electrically adjustable and heated outer mirrors
- · All-round overhead storage cabinets above the driver's cabin
- · Dividing curtain for the living area



I Double floor

- · Usable height of up to 55.5 cm
- · Through-loading storage compartment with lighting and heating
- · Outside access via several large hatches
- · Interior access via the L-shaped lounge seating area with patented fitting, hinged side seat bench as well as via the large living area floor hatch in the entrance and kitchen area
- · Central through-loading storage compartment (interior height 22 cm) with extra-low double floor storage compartment (usable height 46 cm)

८ Large scooter garage

- · Scooter garage load capacity up to 350 kg
- · Large garage door at driver's side, additional door at passengers side
- Garage floor with GRP on top and bottom, anti-slip coating
- · With all-round frostproof insulation and heating
- · Lashing system using aluminium frame member, including eight lashing eyes

ኳ Interior

· epic world of style: brilliant ash furniture decor with overhead cabinet doors in high gloss ivory

Living area

- · Inside of walls and roof with microfibre climate-regulating wall
- · L-shaped lounge seating area with side seat bench
- · Living area window above side seat bench at passenger side (model 148 LE H)
- · Wall panelling behind side seat with leather look
- · 360° living room table, rotatable using a foot pedal and movable in two directions
- · Swivel-out shoe cabinet with holding system integrated into the plinth of the seat bench, including LED mood lighting
- · Seat upholstery with multilayer premium foam core and back support function
- · "Durafix" double connecting technology: Furniture section screwed together and mortised
- · Hatch closers with soft cushioning
- · Curtain system incl. removable decorative curtain

Kitchen

- · Kitchen worktop as visual room divider and additional work surface (not model 143 LE)
- · Kitchen worktop surface in scratch-resistant shale decor
- · Work surface lit from underneath with LED light strip
- · Kitchen units with cutlery drawer
- · Separate waste bin in separate hygiene area
- · "Easy glide" roller-mounted kitchen drawers, with self and soft closing mechanism
- · "Profi Gourmet" 3-ring hob with divided glass cover (model 143 LE one-piece) with robust cast iron trivet and glass surface
- · Round stainless steel sink embedded in work surface with multifunctional sink cover including wall holder for increasing size of work surface
- $\boldsymbol{\cdot}$ Metal version of water fitting at practical pot height
- · Kitchen rear wall in cream decorative glass
- · Large fridge with door that opens at both sides (model 143 LE: Slimtower) with separate freezer compartment, automatic energy source finder 12 V / 230 V / gas operation
- · Mini-Heki skylight

Washroom & changing room

Changing room & room partitioning

- · Changing room with lockable room partitioning door and separate sliding door to living area (not model 148 LE H)
- · Solid wooden sliding door in front of sleeping area (models 148 LE, 149 LE)
- · Pull-out room partitioning and TV wall in front of sleeping area
- Room-height wardrobe with two clothes rails and shelf (model 148 LE)

Combined washroom with separable round shower (Models 143 LE, 148 LE, 148 LE H)

- · Hand towel rail above round shower
- · Shower head height-adjustable on chrome rail
- · Mini-Heki skylight
- · Wash stand base unit with toilet roll holder, mirror storage cabinet

Luxury washroom with separate shower room (Models 149 LE, 150 QB)

- · "One level" shower access
- · Hand towel rail above round shower
- · Waterproof shower insert in same design as living area floor (model 149 LE)
- · Shower insert with same design as living area floor, removable for showering (model 150 QB)
- · Shower head height-adjustable on chrome rail
- · Roof dome in shower room
- · Mini-Heki skylight in washroom
- · Wash stand base unit with toilet roll holder, mirror storage cabinet

Sleeping

Fixed beds in rear area

- · Two-part heated and ventilated slatted frame
- · 7-Zone quality cold foam mattress
- · Mini-Heki skylight
- · Raisable head section

Lengthways single beds

- · Pull-out comfort access steps with additional storage compartment incl. sleeping area extension (model 143 LE optional)
- · Pull-out access step incl. sleeping area extension (model 143 LE)
- · Wardrobes beneath the beds, lowered into the double floor (modeldependent), with lift function and divided mattress
- · All-round overhead storage cabinets

6 On-board equipment

- · Fresh water and waste water tank in heated double floor, cleaning opening via living area floor hatch or scooter garage (depending on model)
- · Central water drain in central double floor
- · Low-maintenance water pressure pump system

- · External low-level gas bottle compartment, exterior hatch with separate stay (depending on model)
- · Model 143 LE: Gas bottle compartment in rear area, accessible via separate gas compartment door
- · Holds 2 x 11 kg gas bottles
- · Gas isolation taps in kitchen area

Electrical system

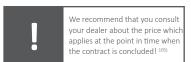
- · Electric centre in scooter garage including charger, fuses, fuse protection, 16 A automatic charger with automatic shut-off in the event of
- · Heated battery centre, with 1 x 80 Ah gel battery in double floor, access via double floor storage compartment at passengers side, main power switch
- Truma CP+ digital operating panel for warm air heating, behind technical panel above entrance door
- · 230 V socket in entrance area, kitchen, washroom, scooter garage
- · 12 V socket in driver's cabin (Fiat)
- · USB socket in driver's cabin (Fiat: 2 x Mercedes-Benz: 1 x)

Innovative light concept

- · Ceiling canopy with additional LED spotlights and indirect LED lighting
- · LED mood light in kitchen area / seat bench plinth (only in seat bench plinth in model 143 LE)
- · Main light and ambient lighting can be switched separately

Heating technology

- Warm air outlets in living area, double floor, scooter garage and habitation door entrance
- · Underfloor heating effect due to heated climate storage double floor





	T 143 LE						
Base vehicle	Fiat Ducato	Mercedes-Benz Sprinter					
Standard chassis	AL-KO low frame 35 light	AL-KO low frame 415 CDI					
Base engine	Diesel 2.2 I Diesel 2.0 l (140 bhp / 103 kW) (150 bhp / 110 kV						
Length / width / height (mm) 1) 2) 3)	6900 / 2270 / 2890 7060 / 2270 / 294						
Wheel base (mm)	3800	3900					
Double floor height / Double floor storage compartment (mm)	220	/ 460					
Headroom in living area (mm)	19	80					
Rear garage interior height (mm)	12	00					
Door width / height rear garage at passenger side (mm)	1050	x 1140					
Door width / height rear garage at driver side (mm)	850 x	1140					
Technically permissible gross vehicle weight (kg)	3500 /	4500 ¹					
Weight in roadworthy condition (kg) 6) 7) 9)	2935	3015					
Unladen weight in series production condition (kg) 8)	2750	2830					
Max. towed load (kg) 10)	20	00					
Maximum number of seats while driving with 3-point seat belt standard 5)		4					
Sleeping locations (standard / optional)	2,	/ 3					
Rear bed dimensions (mm)	2000 / 19	900 x 850					
Dimension for an optional central drop-down bed (mm)		-					
Seating area bed conversion dimensions (mm)***	2030 x 1	105 / 650					
Fridge volume / of which freezer compartment (I)	133	/ 12					
Heating system	Truma	Combi 6					
Fresh water volume (I) 52)	1	50					
Waste water volume (I)	14	40					
Battery capacity (Ah)	8	0					
230 V / 12 V / USB sockets	4/1/2	4/0/1					
Article no.	111120	111520					

¹ Fiat: Optional chassis version f40 heavy incl. weight increase | Mercedes-Benz: Optional weight increase

^{***} In conjunction with special equipment



We recommend that you consult your dealer about the price which applies at the point in time when the contract is concluded! ¹⁰⁵⁾





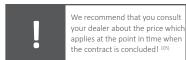
	T 148 LE	T 148 LE H				
Base vehicle	Fiat Ducato	Fiat Ducato	Mercedes-Benz Sprinter			
Standard chassis	AL-KO low frame 35 light	AL-KO low frame 35 light	AL-KO low frame 415 CDI			
Base engine	Diesel 2.2 I (140 bhp / 103 kW)	Diesel 2.2 I (140 bhp / 103 kW)	Diesel 2.0 l (150 bhp / 110 kW)			
Length / width / height (mm) 1) 2) 3)	7340 / 2270 / 2890	7460 / 2270 / 2890	7620 / 2270 / 2945			
Wheel base (mm)	4143	4143	4243			
Double floor height / Double floor storage compartment (mm)	220 / 460	220,	/ 460			
Headroom in living area (mm)	1980 / 1840**	1980 /	1840**			
Rear garage interior height (mm)	1200	12	00			
Door width / height rear garage at passenger side (mm)	1050 x 1140	1050	× 1140			
Door width / height rear garage at driver side (mm)	1050 x 1140	1050	× 1140			
Technically permissible gross vehicle weight (kg)	3500 / 4500 ¹	3500 / 4500 ¹				
Weight in roadworthy condition (kg) 6) 7) 9)	3045	3025	3105			
Unladen weight in series production condition (kg) $^{8)}$	2860	2840	2920			
Max. towed load (kg) 10)	2000	20	00			
Max. number of seats with 3-point safety belt as standard while driving standard	4		1			
Sleeping locations (standard / optional)	2/4	2,	/ 5			
Rear bed dimensions (mm)	2000 / 1900 x 850	2000 / 19	900 x 850			
Dimension for an optional central drop-down bed (mm)	1890 / 1700 x 1100	1890	< 1100			
Seating area bed conversion dimensions (mm)***	1920 x 1125 / 650	2030 x 13	125 / 670			
Fridge volume / of which freezer compartment (I)	153 / 29	153	/ 29			
Heating system	Truma Combi 6	Truma (Combi 6			
Fresh water volume (I) 52)	150	15	50			
Waste water volume (I)	140	14	10			
Battery capacity (Ah)	80	8	0			
230 V / 12 V / USB sockets	4/1/2	4/1/2	4/0/1			
Article no.	111150	111160	111560			

Fiat: Optional chassis version f40 heavy incl. weight increase | Mercedes-Benz: Optional weight increase

^{**} Headroom beneath central drop-down bed

 $[\]ensuremath{^{***}}$ In conjunction with special equipment

Comfort







	I 14	9 LE	1 150 QB			
Base vehicle	Fiat Ducato	Mercedes-Benz Sprinter	Fiat Ducato	Mercedes-Benz Sprinter		
Standard chassis	AL-KO low frame 35 light	AL-KO low frame 415 CDI	AL-KO low frame 35 light	AL-KO low frame 415 CDI		
Base engine	Diesel 2.2 I (140 bhp / 103 kW)	Diesel 2.0 l (150 bhp / 110 kW)	Diesel 2.2 I (140 bhp / 103 kW)	Diesel 2.0 l (150 bhp / 110 kW)		
Length / width / height (mm) 1) 2) 3)	7470 / 2270 / 2890	7630 / 2270 / 2945	7430 / 2270 / 2890	7590 / 2270 / 2945		
Wheel base (mm)	4143	4243	4143	4243		
Double floor height / Double floor storage compartment (mm)	220 /	460	220,	⁷ 460		
Headroom in living area (mm)	1980/	1840**	1980 /	1840**		
Rear garage interior height (mm)	12	00	1120 /	1240*		
Door width / height rear garage at passenger side (mm)	1050 >	< 1140	1050	< 1100		
Door width / height rear garage at driver side (mm)	1050 >	< 1140	1050	× 1140		
Technically permissible gross vehicle weight (kg)	3500 /	4500 ¹	3500 / 4500 ¹			
Weight in roadworthy condition (kg) 6) 7) 9)	3035	3115	3035	3115		
Unladen weight in series production condition (kg) $^{8)}$	2850	2930	2850	2930		
Max. towed load (kg) 10)	2000	2000	20	00		
Max. number of seats with 3-point safety belt as standard while driving standard		1	4	1		
Sleeping locations (standard / optional)	2,	[′] 4	2,	/ 4		
Rear bed dimensions (mm)	2000 / 19	900 x 850	1950	× 1450		
Dimension for an optional central drop-down bed (mm)	1890 / 17	00 x 1100	1890 / 17	00 x 1100		
Seating area bed conversion dimensions (mm)***	1920 x 13	125 / 650	1920 x 13	125 / 650		
Fridge volume / of which freezer compartment (I)	153	/ 29	153	/ 29		
Heating system	Truma (Combi 6	Truma (Combi 6		
Fresh water volume (I) 52)	15	50	15	50		
Waste water volume (I)	14	10	14	10		
Battery capacity (Ah)	8	0	80			
230 V / 12 V / USB sockets	4/1/2	4/0/1	4/1/2	4/0/1		
Article no.	111172	111572	111182	111582		

Fiat: Optional chassis version f40 heavy incl. weight increase | Mercedes-Benz: Optional weight increase

with optional Pedelec scooter garage

^{**} Headroom beneath central drop-down bed

^{***} In conjunction with Special equipment

C-tourer Lightweight | Comfort

Article no.		216022	213022
Basic-Plus package	Weight	Fiat N	/lercedes-Benz
	kg	£	£
Chassis options			
Wheel trims		-	70
Carthago wheel trims		70	-
Driver's cabin automatic air conditioning ³³⁾		470	-
Tempmatik semi-automatic air conditioning system ³³⁾		-	2,525
Cruise control		Standard	455
Higher output alternator ⁴⁷⁾		185	185
Front axle with increased load bearing capability		-	430
92 litre fuel tank		-	400
Leather steering wheel with multifunctional buttons option (incl. leather gearshift lever with manual transmission)		-	375
Instrument cluster with colour display		-	470
Rain sensor		-	200
Electric handbrake		-	500
Thermally insulating glass with band filter at the windscreen		-	300
Driver's cabin blackout system: Pleated material at windscreen and side windows 50)		645	645
Driver's cabin comfort seats with tilt and height adjustment (front / rear)		505	505
Dashboard finish: Ventilation grille in chrome		210	-
Wiring for radio with roof antenna with DAB+, loudspeakers (4x) 54) 88)		395	395
Pioneer 6.8" radio / moniceiver incl. DAB+ 80)		570	570
Main cabin options			
Midi-Heki skylight with LED spotlights above the L-shaped lounge seating area		600	600
Large scooter garage door at driver's side		505	505
XL habitation door "premium two 2.0" (W: 63 cm) with double locking, window and integrated insect screen		465	465
SOG toilet ventilation via roof chimney		325	325
Waste water hose set for comfortable disposal		105	105
USB socket in overhead storage cabinet above rear bed		100	100
Wiring for electric extractor hood		210	210
Wiring for solar system		210	210
Wiring for satellite system		210	210
Wiring for reversing camera (single lens)		210	210
Total price of individual options		5,990	10,965
Package price	39	4,845	9,305
Your savings		1,145	1,660
210330 SURCHARGE Pioneer 9" media centre, incl. navigation, motorhome route guidance, DAB+ $^{19)}$	-	795	-
210335 SURCHARGE MBUX 10.2" multimedia incl. navigation and DAB+ ⁵¹⁾	-2	-	3,165
210336 SURCHARGE for THERMOTRONIC fully automatic air conditioning system ³³⁾	-	-	550

Fiat Infotainment package*	Weight	
	kg	£
Digital instrument cluster with colour display in dashboard 104)		✓
Leather steering wheel and gear lever, including multifunctional buttons		✓
Fiat 10,1" multimedia system incl. navigation, motorhome route guidance and DAB+ 51)		✓
Package price	2	2,430

^{*} The Fiat 10.1" multimedia system replaces the Pioneer 6.8" radio / moniceiver and is taken into consideration in the price. Fiat infotainment package not possible in conjunction with the Pioneer 9" media centre



Article no. 212311

Fiat driver assistance package (camera-based) 50)	Weight	
	kg	£
Active emergency braking assistant with pedestrian and cyclist detection		✓
Lane Departure Warning Assistant		✓
Rain and Light Sensor		✓
Traffic sign recognition		✓
Headlight Assistant		✓
Tyre inflation pressure sensors		✓
Package price	2	1,360

Article no. 212317

Mercedes-Benz driver's assistance package * 50)	Weight	
	kg	£
Active distance assistance DISTRONIC		✓
Active braking assistant		✓
Active alertness assistant		✓
Active lane departure warning assistant		✓
Headlight Assistant		✓
Road sign assistant		✓
Tyre inflation pressure monitoring system		✓
Package price	2	2,455

 $[\]boldsymbol{^*}$ Only in conjunction with MBUX 10.2" multimedia and 9G-Tronic automatic transmission

Kitchen / coffee package 103) *	Weight	
	kg	£
Inverter for 12 V to 230 V, 1,800 Watts, mains priority circuit*		1,700
Capsule coffee maker with connecting kit incl. pull-out system		280
Total price of individual options		1,980
Package price	12	1,680
Your savings		300

 $[\]ensuremath{^{*}}$ Only in conjunction with second main cabin battery (gel) or lithium

212031

212029

Article no.

C-tollrer Lightweight | Comfort

Weight Media package kg £ £ Reversing camera system with single lens 100) 1,000 1,000 TV pull-out in side seat bench, TV cabinet in L-shaped lounge seating area (143 LE) 36) 620 620 LED flat screen 24" 39) 1,270 LED flat screen 32" 1,725 Total price of individual options 2,890 3,345 21 1,995 Package price 2,430 Your savings 915 5 210260 SURCHARGE 143 LE: Designer TV cabinet incl. LED flat screen 32" instead of 24" 39) 735 210305 SURCHARGE for reversing camera with double lens and shutter instead of single lens 100) 1 600 600 210211 **SURCHARGE** Teleco Flatsat Classic 85 satellite system with CI slot 12) 23) 28 2,585 2,585

Sleeping area TV package	Weight	Models: 143 LE, 148 LE, 148 LE H, 149 LE	Model: 150 QB
	kg	£	£
TV cabinet in sleeping area with special TV pull-out system ³⁶⁾		800	-
24" LED flat screen in sleeping area ^{23) 39)}		1,270	-
Wiring for TV connection incl. cable set in canopy and cover panel		-	255
24" LED flat screen in sleeping area incl. TV bracket, contact switch ^{23) 39) 86)}		-	1,700
Total price of individual options		2,070	1,955
Package price	18/13	1,430	1,350
Your savings		640	605
210212 SURCHARGE Teleco Flatsat Classic 85 satellite system with skew / twin LNB for second TV $^{12)}$ $^{23)}$	30	2,740	2,740



		£ incl.			111	I	111	QB
Article No.		20 % VAT	kg	T 143 LE	T 148 LE	T 148 LE H	T 149 LE	T 150 Q
	Fiat Ducato chassis							
310029	140 bhp / 103 kW engine, Euro 6d Final, f35 light, 9G automatic torque converter transmission ^{67) 68)}	3,470	55	0	0	0	0	0
310030	140 bhp / 103 kW engine, Euro 6d Final, f40 heavy (perm. gross weight 4,250 kg), manual transmission $^{10(67)}$	1,870	40	0	0	0	0	0
310031	140 bhp / 103 kW engine, Euro 6d Final, f40 heavy (perm. gross weight 4,250 kg), 9G torque converter transmission $^{10)67}$	5,340	55	0	0	0	0	0
310033	180 bhp / 132 kW engine, Euro 6d Final, f40 heavy (perm. gross weight 4,250 kg), 9G torque converter transmission $^{10)67)}$	9,260	55	0	0	0	0	0
330325	Fiat 16-inch steel wheels instead of 15-inch for f35 light chassis	315	16	0	0	0	0	0
330330	Fiat 16-inch alloy wheels for f35 light chassis in conjunction with manual transmission	950	-8	0	0	0	0	0
330340	Fiat 16-inch alloy rims for f40 heavy chassis / f35 in conjunction with 9G automatic torque converter transmission	775	-10	0	0	0	0	0
311810	Reinforced spring on front axle for optimal ride comfort ⁵⁷⁾	540	3	0	0	0	0	0
311815	AL-KO "ACS" High Performance front axle spring strut 57)	1,300	-	0	0	0	0	0
330480	Weight increase from 4,250 kg to 4,500 kg with Fiat Ducato f40 heavy	300	-	0	0	0	0	0
310630	Leather steering wheel and gear lever	270	-	•	•	•	•	•
310632	Multi-functional steering wheel (radio remote control via control buttons)	270	-	•	•	•	•	•
331615	Fiat full LED front headlights 44)	1,175	-	0	0	0	0	0
331614	Fog lights with cornering lights	220	2	0	0	0	0	0
310675	LED daytime driving lights instead of standard daytime driving lights ⁴⁴⁾	385	-	0	0	0	0	0
	Mercedes-Benz Sprinter chassis							
310147	Mercedes-Benz Sprinter chassis Engine variant 170 HP / 125 kW, Euro VI E (only in conjunction with automatic transmission) 99)	2,490	-	0	_	0	0	0
	·	2,490 3,035	- 30	0	- -	0	0	0
310402	Engine variant 170 HP / 125 kW, Euro VI E (only in conjunction with automatic transmission) 99)	,			- - -			
310402	Engine variant 170 HP / 125 kW, Euro VI E (only in conjunction with automatic transmission) ⁹⁹⁾ 9G-TRONIC automatic gearbox incl. hold function 16-inch alloy wheels (black) with all-weather tyres ³²⁾	3,035	30	0	- - -	0	0	0
310402 330351	Engine variant 170 HP / 125 kW, Euro VI E (only in conjunction with automatic transmission) ⁹⁹⁾ 9G-TRONIC automatic gearbox incl. hold function 16-inch alloy wheels (black) with all-weather tyres ³²⁾ Weight increase from 3,500 kg to 4,200 kg	3,035 1,305	30 -10	0	- - -	0	0	0
310402 330351 310465 310466	Engine variant 170 HP / 125 kW, Euro VI E (only in conjunction with automatic transmission) ⁹⁹⁾ 9G-TRONIC automatic gearbox incl. hold function 16-inch alloy wheels (black) with all-weather tyres ³²⁾ Weight increase from 3,500 kg to 4,200 kg	3,035 1,305 300	30 -10 -	0	- - - -	0	0 0	0
310402 330351 310465 310466	Engine variant 170 HP / 125 kW, Euro VI E (only in conjunction with automatic transmission) ⁹⁹⁾ 9G-TRONIC automatic gearbox incl. hold function 16-inch alloy wheels (black) with all-weather tyres ³²⁾ Weight increase from 3,500 kg to 4,200 kg Weight increase from 3,500 kg to 4,500 kg LED high-performance headlights	3,035 1,305 300 505	30 -10 -	0 0 0	- - - -	0 0 0	0 0 0	0 0 0
310402 330351 310465 310466 331612	Engine variant 170 HP / 125 kW, Euro VI E (only in conjunction with automatic transmission) ⁹⁹⁾ 9G-TRONIC automatic gearbox incl. hold function 16-inch alloy wheels (black) with all-weather tyres ³²⁾ Weight increase from 3,500 kg to 4,200 kg Weight increase from 3,500 kg to 4,500 kg LED high-performance headlights	3,035 1,305 300 505 2,220	30 -10 - - - 2	0 0 0 0	- - - -	0 0 0 0	0 0 0 0	0 0 0 0
310402 330351 310465 310466 331612	Engine variant 170 HP / 125 kW, Euro VI E (only in conjunction with automatic transmission) ⁹⁹⁾ 9G-TRONIC automatic gearbox incl. hold function 16-inch alloy wheels (black) with all-weather tyres ³²⁾ Weight increase from 3,500 kg to 4,200 kg Weight increase from 3,500 kg to 4,500 kg LED high-performance headlights Fog lights with cornering lights	3,035 1,305 300 505 2,220	30 -10 - - - 2	0 0 0 0	- - - - - -	0 0 0 0	0 0 0 0	0 0 0 0
310402 330351 310465 310466 331612 331613	Engine variant 170 HP / 125 kW, Euro VI E (only in conjunction with automatic transmission) ⁹⁹⁾ 9G-TRONIC automatic gearbox incl. hold function 16-inch alloy wheels (black) with all-weather tyres ³²⁾ Weight increase from 3,500 kg to 4,200 kg Weight increase from 3,500 kg to 4,500 kg LED high-performance headlights Fog lights with cornering lights Other Fiat / Mercedes-Benz chassis options	3,035 1,305 300 505 2,220 350	30 -10 - - 2 1	0 0 0 0 0	- - - - - -	0 0 0 0 0	0 0 0 0 0	0 0 0 0 0
310402 330351 310465 310466 331612 331613	Engine variant 170 HP / 125 kW, Euro VI E (only in conjunction with automatic transmission) 99) 9G-TRONIC automatic gearbox incl. hold function 16-inch alloy wheels (black) with all-weather tyres 32) Weight increase from 3,500 kg to 4,200 kg Weight increase from 3,500 kg to 4,500 kg LED high-performance headlights Fog lights with cornering lights Other Fiat / Mercedes-Benz chassis options Removable tow bar	3,035 1,305 300 505 2,220 350	30 -10 - - - 2 1	0 0 0 0 0	- - - - - - - 0	0 0 0 0 0	0 0 0 0 0	0 0 0 0 0 0
310402 330351 310465 310466 331612 331613 311400 311430	Engine variant 170 HP / 125 kW, Euro VI E (only in conjunction with automatic transmission) 99) 9G-TRONIC automatic gearbox incl. hold function 16-inch alloy wheels (black) with all-weather tyres 32) Weight increase from 3,500 kg to 4,200 kg Weight increase from 3,500 kg to 4,500 kg LED high-performance headlights Fog lights with cornering lights Other Fiat / Mercedes-Benz chassis options Removable tow bar Removable tow bar in conjunction with Pedelec scooter garage	3,035 1,305 300 505 2,220 350 1,655 1,995	30 -10 - - 2 1	0 0 0 0 0 0 -	-	0 0 0 0 0	0 0 0 0 0 0 0 -	0 0 0 0 0 0 0 0 0
310402 330351 310465 310466 331612 331613 311400 311430 311300	Engine variant 170 HP / 125 kW, Euro VI E (only in conjunction with automatic transmission) 99) 9G-TRONIC automatic gearbox incl. hold function 16-inch alloy wheels (black) with all-weather tyres 32) Weight increase from 3,500 kg to 4,200 kg Weight increase from 3,500 kg to 4,500 kg LED high-performance headlights Fog lights with cornering lights Other Fiat / Mercedes-Benz chassis options Removable tow bar Removable tow bar in conjunction with Pedelec scooter garage Crank-operated rear supports to prevent swaying in standing position	3,035 1,305 300 505 2,220 350 1,655 1,995	30 -10 - - 2 1	0 0 0 0 0 0 -	-	0 0 0 0 0	0 0 0 0 0 0 0 -	0 0 0 0 0 0 0 0 0
310402 330351 310465 310466 331612 331613 311400 311430 311300	Engine variant 170 HP / 125 kW, Euro VI E (only in conjunction with automatic transmission) 99) 9G-TRONIC automatic gearbox incl. hold function 16-inch alloy wheels (black) with all-weather tyres 32) Weight increase from 3,500 kg to 4,200 kg Weight increase from 3,500 kg to 4,500 kg LED high-performance headlights Fog lights with cornering lights Other Fiat / Mercedes-Benz chassis options Removable tow bar Removable tow bar in conjunction with Pedelec scooter garage Crank-operated rear supports to prevent swaying in standing position Main cabin exterior	3,035 1,305 300 505 2,220 350 1,655 1,995 385	30 -10 - - 2 1 60 50	0 0 0 0 0 0 0 0 0 0 0 0 0 0 0 0 0 0 0 0	- O	0 0 0 0 0 0 0 0 0 0 0 0 0 0 0 0 0 0 0 0	0 0 0 0 0 0 0 0 0 0 0 0 0 0 0 0 0 0 0 0	0 0 0 0 0 0 0 0
310402 330351 310465 310466 331612 331613 311400 311430 311300 410122 410520	Engine variant 170 HP / 125 kW, Euro VI E (only in conjunction with automatic transmission) 99) 9G-TRONIC automatic gearbox incl. hold function 16-inch alloy wheels (black) with all-weather tyres 32) Weight increase from 3,500 kg to 4,200 kg Weight increase from 3,500 kg to 4,500 kg LED high-performance headlights Fog lights with cornering lights Other Fiat / Mercedes-Benz chassis options Removable tow bar Removable tow bar in conjunction with Pedelec scooter garage Crank-operated rear supports to prevent swaying in standing position Main cabin exterior Central locking for XL habitation door "premium two 2.0"	3,035 1,305 300 505 2,220 350 1,655 1,995 385	30 -10 - - 2 1 60 50 10	0 0 0 0 0 0 0 0 0 0 0 0 0 0 0 0 0 0 0 0	- 0	0 0 0 0 0 0 0 0 0 0 0 0 0 0 0 0 0 0 0 0	0 0 0 0 0 0 0 0 0 0 0 0 0 0 0 0 0 0 0 0	
310402 330351 310465 310466 331612 331613 311400 311430 311300 410122 410520 410560	Engine variant 170 HP / 125 kW, Euro VI E (only in conjunction with automatic transmission) 99) 9G-TRONIC automatic gearbox incl. hold function 16-inch alloy wheels (black) with all-weather tyres 32) Weight increase from 3,500 kg to 4,200 kg Weight increase from 3,500 kg to 4,500 kg LED high-performance headlights Fog lights with cornering lights Other Fiat / Mercedes-Benz chassis options Removable tow bar Removable tow bar in conjunction with Pedelec scooter garage Crank-operated rear supports to prevent swaying in standing position Main cabin exterior Central locking for XL habitation door "premium two 2.0" Aluminium roof awning frame, grey canvas, length: 4.0 m	3,035 1,305 300 505 2,220 350 1,655 1,995 385	30 -10 - - 2 1 60 50 10	0 0 0 0 0 0 0 0 0 0 0 0 0 0 0 0 0 0 0 0	- 0	0 0 0 0 0 0	0 0 0 0 0 0 - 0	
310402 330351 310465 310466 331612 331613 311400 311430 311300 410122 410520 410560 410114	Engine variant 170 HP / 125 kW, Euro VI E (only in conjunction with automatic transmission) 99) 9G-TRONIC automatic gearbox incl. hold function 16-inch alloy wheels (black) with all-weather tyres 32) Weight increase from 3,500 kg to 4,200 kg Weight increase from 3,500 kg to 4,500 kg LED high-performance headlights Fog lights with cornering lights Other Fiat / Mercedes-Benz chassis options Removable tow bar Removable tow bar in conjunction with Pedelec scooter garage Crank-operated rear supports to prevent swaying in standing position Main cabin exterior Central locking for XL habitation door "premium two 2.0" Aluminium roof awning frame, grey canvas, length: 4.0 m Aluminium roof awning frame, grey canvas, length: 4.5 m	3,035 1,305 300 505 2,220 350 1,655 1,995 385 305 1,525 1,630	30 -10 - - 2 1 60 50 10	0 0 0 0 0 0 0 0 0 0 0 0 0 0 0 0 0 0 0 0	- 0	0 0 0 0 0 0	0 0 0 0 0 0 - 0	
310402 330351 310465 310466 331612 331613 311400 311430 311300 410122 410520 410560 410114 410925	Engine variant 170 HP / 125 kW, Euro VI E (only in conjunction with automatic transmission) 99) 9G-TRONIC automatic gearbox incl. hold function 16-inch alloy wheels (black) with all-weather tyres 32) Weight increase from 3,500 kg to 4,200 kg Weight increase from 3,500 kg to 4,500 kg LED high-performance headlights Fog lights with cornering lights Other Fiat / Mercedes-Benz chassis options Removable tow bar Removable tow bar in conjunction with Pedelec scooter garage Crank-operated rear supports to prevent swaying in standing position Main cabin exterior Central locking for XL habitation door "premium two 2.0" Aluminium roof awning frame, grey canvas, length: 4.0 m Aluminium roof awning frame, grey canvas, length: 4.5 m Patented Pedelec scooter garage, loading height of up to 124 cm 42) 66)	3,035 1,305 300 505 2,220 350 1,655 1,995 385 305 1,525 1,630 435	30 -10 - - 2 1 60 50 10	0 0 0 0 0 0 0 0 0 0 0 0 0 0 0 0 0 0 0 0	- 0	0 0 0 0 0 0	0 0 0 0 0 0 - 0	



Article No.		£ incl. 20 % VAT	kg	T 143 LE	T 148 LE	T 148 LE H	T 149 LE	T 150 QB
	Electrical system							
510020	Additional 80 Ah battery in existing battery centre	470	25	0	0	0	0	0
510050	Lithium ion battery 90 Ah incl. battery computer and separate touch display 55)	1,835	-12.5	0	0	0	0	0
510081	Solar power system: 2 x 100 Watt 12)	1,730	20	0	0	0	0	0
510180	12 V to 230 V inverter, 1,800 W with mains priority circuit 103)	1,700	10	•	•	•	•	•
510255	Socket package with additional sockets (3 x 230 V, 2 x USB) $^{45)}$	430	3	0	0	0	0	0
510201	Carthago Security alarm system ³⁵⁾	915	5	0	0	0	0	0
	Gas Water Miscellaneous							
610020	Truma DuoControl CS ⁷³⁾	385	5	0	0	0	0	0
610021	Gas filter for Truma DuoControl CS (recommended) 95)	195	1	0	0	0	0	0
610045	Comfort gas bottle pull-out system (only in conjunction with Truma DuoControl CS)	570	10	0	_	_	-	-
610140	Hot / cold exterior shower in scooter garage at drivers side	305	5	0	0	0	0	0
610480	Scooter garage upgrade with needle felt, luggage nets	305	10	0	0	0	0	0
610500	Aluminium chequered floor for scooter garage ⁶⁶⁾	160	20	0	0	0	0	0
	Kitchen appliances							
550081	Tec-Tower fridge combination 153 l with separate gas oven 75)	765	20	-	0	-	0	0
550067	Gas oven with grill function in kitchen base unit ³⁷⁾	925	12	0	0	0	0	0
550287	Capsule coffee maker with connecting kit incl. pull-out system	280	2	•	•	•	•	•
	Heating air conditioning							
650040	Truma Combi 6E (additional electric heating element 2 x 900 Watt / 230 V) 63)	645	2	0	0	0	0	0
650230	Alde warm water heater, 230 V / gas operation with booster in driver's cabin ⁶³⁾	2,960	45	-	0	-	0	0
650240	Alde heat exchanger (use of engine heat)	1,030	13	_	0	_	0	0
	Multimedia							
710029	Pioneer 9" media centre incl. navigation, motorhome route guidance, DAB+ 19)	1,360	-	0	0	0	0	0
710200	Reversing camera system with single lens ^{97) 100)}	1,000	6	•	•	•	•	•
710202	Digital reversing camera system with single lens (Mercedes-Benz)	1,000	6	•	_	•	•	•
710220	Reversing camera system with double lens and shutter ^{97) 100)}	1,600	7	0	0	0	0	0
710502	TV pull-out in side seat bench (502, 503) and lounge seating area TV cabinet (506) 36)	620	5	•	•	•	•	•
710547	24" LED flat screen for TV pull-out system ³⁹⁾	1,270	10	•	•	-	•	•
710548	32" LED flat screen for TV pull-out system ³⁹⁾	1,725	10	_	_	•	_	-
910460	Additional TV connection in sleeping area ³⁶⁾	300	3	•	•	•	•	-
710481	TV cabinet in sleeping area with TV pull-out system and connection set ³⁶⁾	800	12	•	•	•	•	-
710477	Wiring for TV connection in sleeping area incl. cable set and cover panel 36)	255	3	-	-	-	-	•
710470	24" LED flat screen for TV cabinet in sleeping area ^{23) 39) 87)}	1,270	10	•	•	•	•	_
710478	24" LED flat screen in sleeping area incl. TV bracket, contact switch 23) 39) 86)	1,700	10	-	-	-	-	•



Article No.		£ incl. 20 % VAT	kg	T 143 LE	T 148 LE	T 148 LE H	T 149 LE	T 150 QB
	Satellite systems							
750041	Teleco Flatsat Classic 85 satellite system with CI slot 12) 23)	3,000	28	0	0	0	0	0
750046	Teleco Flatsat Classic 85 satellite system with Skew / Twin LNB for second TV $^{12)23)}$	3,315	30	0	0	0	0	0
	Interior							
810027	casablanca world of style ⁷⁷⁾	600	-	0	0	0	0	0
	Carpet for living area	325	6	0	0	0	0	0
	Carpet for driver's cabin area	170	4	0	0	0	0	0
	Electric central drop-down bed above seating group, incl. skylight in T-mask 38) 60)	1,995	65	_	0	0	0	0
	Rear bed with Carawinx under spring system instead of slatted frame	500	5	0	0	0	0	0
810620	Pull-out comfort access steps, including sleeping area extension	360	7	0	Χ	Χ	Χ	-
810580	Lounge seating area can be converted into a sleeping area ⁶⁹⁾	515	10	0	0	0	0	0
810726	Waterproof shower insert in same design as living area floor	200	3	0	0	0	Χ	Χ
	Living area materials							
850600	Barcelona (23) – Antara / fabric combination	Standard	-	Х	Х	X	Х	Χ
850610	Venezia – Antara / fabric combination	Standard	-	Χ	Χ	Χ	Χ	Χ
850620	Cambridge – Antara / fabric combination	Standard	-	Χ	Χ	Χ	Χ	Χ
850630	Rome – Antara / fabric combination	Standard	-	Χ	Χ	Χ	Χ	Χ
850700	Malaga – textile leather fabric combination	370	3	0	0	0	0	0
850640	Davos – textile leather / fabric combination	370	3	0	0	0	0	0
850710	Ivory part leather – leather / fabric combination	1,300	7	0	0	0	0	0
850720	Macchiato part leather (23) – leather / fabric combination	1,300	7	0	0	0	0	0
850690	Ivory leather	3,200	10	0	0	0	0	0
850730	Sand leather (not in conjunction with casablanca world of style)	3,200	10	0	0	0	0	0
850740	Macchiato leather	3,200	10	0	0	0	0	0
850501	World of sleeping & decoration set: decorative cushions, bed throw, fitted sheet set ²⁶⁾	360	7	0	0	0	0	0



The fascination of the Carthago premium class:

elegance, comfort and extravagance

Exclusive exterior design:



- · Modern GRP bus rear
- · Carthago rear lights with dynamic LED indicators

Comfort-related floor plans:



- · L-shaped lounge seating area with square table
- · Slide out storage cabinet
- · Separable changing room

Double floor with huge, heated storage compartment:



- · Usable height of up to 70 cm
- Exterior access via several large hatches. Convenient interior access via the seat bench cover of the L-shaped lounge seating area, swing-up side seat bench and large living area floor hatch
- · Large, central through-loading space (interior height 22 cm), with extra-low double floor storage compartment (usable height 46 cm), convenient loading also through XL habitation door via large, self-supporting living area floor hatch
- · Entire double floor heated with climate storage function
- Extended storage space concept in living area with all-round overhead storage cabinets in driver's cabin and sleeping area (queen-size bed models: overhead storage cabinets above the bed)

Above average self-sufficiency:



170 | fresh water / 140 | waste water, 2 x 80 Ah batteries

Carthago body concept for Liner premium class:



- · High-stability chassis connection using frame members (roof-wall / floor-wall)
- · Wood-free construction with water-repellent RTM hard foam insulating core
- Interior wall and inside of roof made of aluminium, therefore providing lighting strike protection
- · Micro-fibre wall covering

I Base vehicle

Fiat Ducato with AL-KO low frame Carthago special

- Engine: 2.2 I diesel Multijet 3 with Adblue (19 I), 140 HP / 103 kW, 4 cylinders, 350 Nm, Euro 6d Final, 6-speed gearbox, front-wheel drive
- · Fuel tank 90 l
- · Start / Stop system
- Side wind assistant, cruise control, ABS, ESP, ASR, electric immobiliser, Hillholder, Hill Descent Control, Traction Plus, trailer stability control, collision braking system ⁶⁵⁾
- · Manual air conditioning system
- · Driver / passenger airbag 11)
- · Cup holder
- · Daytime driving light integrated in the headlight
- · Wheel trim with Carthago lettering
- · Mud flaps on the rear axle
- · Fix & Go repair kit
- · 16-inch steel wheels

Mercedes-Benz Sprinter with AL-KO low frame Carthago special light

- Engine: 2.0 I diesel with Adblue (22 I), 150 HP / 110 kW, 4 cylinders, 330 Nm, Euro VI e, 6-speed gearbox, front-wheel drive
- · 16-inch steel wheels
- · Fuel tank 65 l
- · Keyless Start incl. Start/Stop button
- · Side wind assistant, Hillholder, ABS, ASR, EBV, ESP
- · Lane departure assistant with acoustic warning signal
- Driver and passenger cup holders, glove compartment at passenger side
- · Hinged lid for storage compartment
- · Automatic driving light control
- · Mercedes-Benz emergency call system, breakdown management
- · Chassis battery 12 V / 92 Ah
- · Wiring (cable set) for habitation door central locking system
- · Electric warm air auxiliary heating in driver's cabin

Liner premium-class body construction

- · 10-year leak proof guarantee
- · Wood-free bodywork with GRP roof and floor covering
- · Roof/wall connection via curved roof and frame member
- $\boldsymbol{\cdot}$ Roof system rails at side with rainwater deflection function
- · Side and rear walls with aluminium on the interior and exterior
- · RTM hard foam insulating core in roof, floor and side wall
- Floor to side wall connection using aluminium frame members bonded over the entire surface with additional cold stop
- \cdot Total wall and roof thickness, 38 mm
- \cdot Body with lightning strike protection / Faraday cage
- \cdot Exterior hatches made from the original side wall material "Carthago Isoplus"
- \cdot Internal/external flap seal, outer seal as water spray protection
- $\boldsymbol{\cdot}$ Exterior hatches and habitation door with internal hinges
- · Segmented side skirts made from aluminium profile
- GRP bus rear with double-shell insulation, separate rear bumper
 Carthago rear lights with dynamic LED indicators
- Seitz S4 main cabin window, double frame with insulated glazing and no thermal bridge, insect screen roller blind and pleated blackout blind
- · LED exterior light above habitation door with rain deflector
- Electrically extendible habitation door entrance step incl. warning

Driver's cabin

- · T-pod in GRP
- Driver's cabin doors with central locking and electrically operated windows at driver and passenger sides
- Aguti driver and passenger comfort seats in same material as living area, rotatable, upholstered armrests
- · Electrically adjustable and heated outer mirrors
- · All-round overhead storage cabinets above the driver's cabin
- · Dividing curtain for the living area

chic c-line

Image Double floor

- · Usable height of up to 70 cm
- · Through-loading storage compartment with lighting and heating
- · Outside access via several large hatches
- Interior access via the L-shaped lounge seating area with patented fitting, hinged side seat bench as well as via the large living area floor hatch in the entrance and kitchen area
- Central through-loading space (interior height 22 cm) with low double floor storage compartment (usable height 46 cm)

Large scooter garage

- · Scooter garage load capacity up to 350 kg
- · Large garage doors at passenger and driver side
- · Garage floor with GRP on top and bottom, anti-slip coating
- · With all-round frostproof insulation and heating
- Lashing system using aluminium frame member, including eight lashing eyes

🖦 Interior

 linea moderna world of style: Golden wattle furniture decor with overhead cabinet doors with bicolor look in high-gloss ivory

Living area

- \cdot Inside of walls and roof with microfibre climate-regulating wall covering
- · L-shaped lounge seating area with side seat bench
- · Wall panelling behind side seat with leather look
- Heki III panoramic skylight above lounge seating area with LED spotlights
- 360° living room table, rotatable using a foot pedal and movable in two directions
- · Swivel-out shoe cabinet with holding system in plinth of seat bench
- Seat upholstery with multilayer premium foam core and back support function
- "Durafix" double connecting technology: Furniture section screwed together and mortised
- \cdot Hatch closers with soft cushioning
- Removable decorative curtain, Roman blind system can be adjusted and fixed vertically

Kitchen

- Comfort corner kitchen with raised kitchen work surface cabinet as visual room divider and additional work surface
- \cdot Kitchen work surface in "Savannah" décor with Corian drip edge
- \cdot Work surface lit from underneath with LED light strip
- "Easy glide" roller-mounted kitchen drawers, with self and soft closing mechanism
- · Separate waste bins in separate hygiene area
- · Separate drawer for cutlery with organiser, bottle holder
- "Profi Gourmet" 3-ring hob with divided glass cover for additional surface space with robust cast iron trivet and easy-clean glass surface
- Round stainless steel sink embedded in work surface with multifunctional sink cover including wall holder for increasing size of work surface
- · Designer mixer tap in metal with pull-out spray head
- · Kitchen rear wall in cream decorative glass
- \cdot Large fridge with door that opens at both sides, separate freezer compartment, automatic energy source finder 12 V / 230 V / gas operation
- · Slide out storage cabinet, can be pulled out
- · Electric extractor hood fan above kitchen area

Washroom & changing room

Changing room & room partitioning

- · Changing room with lockable room dividing door to living area
- · Solid wood sliding door in front of sleeping area (Model 4.9 LE)
- Pull-out TV wall and room partition in front of sleeping area (Model 5.0 QB)

Luxury washroom with separate shower room

- · "One level" shower access
- · Hand towel rail above round shower
- · Waterproof shower insert in same design as living area floor
- · Shower head height-adjustable on chrome rail
- · Roof dome in shower room
- · Mini-Heki skylight in washroom
- · Wash stand base unit with toilet roll holder, mirror storage cabinet
- Luxury washroom door with 3-way function (washroom double door for toilet and room partitioning from living area)

Sleeping

Fixed beds in rear area

- Carawinx medically recommended point elastic sleeping system, heated and ventilated
- · 7-Zone quality cold foam mattress
- · Mini-Heki skylight
- · Raisable head section

Lengthways single beds

- Pull-out comfort access steps with additional storage compartment, including sleeping area extension
- Designer shelves in sleeping area overhead storage compartment area
- Wardrobes beneath the beds, lowered into the double floor, with lift function and divided mattress
- · All-round overhead storage cabinets

🎏 On-board equipment

Water

- Fresh water and waste water tank in heated double floor, cleaning opening via living area floor hatch or scooter garage (depending on model)
- · Central water drain in central double floor
- · Low-maintenance water pressure pump system
- · Waste water hose set for easy disposal

Gas

- · External, gas bottle compartment in low position
- · Holds 2 x 11 kg gas bottles
- Gas isolation taps in kitchen area

Electrical system

- Electric centre in scooter garage including charger, fuses, fuse protection, 16 A automatic charger with automatic shut-off in the event of low voltage
- Heated battery centre with 2 x 80 Ah gel batteries in double floor, accessed via double floor storage compartment at passenger side, with main power switch
- Truma CP+ digital operating panel for warm air heating, behind technical panel above entrance door
- \cdot 230 V socket in entrance area, kitchen, washroom, scooter garage
- · 12 V socket in driver's cabin
- · USB socket in driver's cabin (2 x)


Innovative light concept

- Lighting system with numerous LED spotlights in driver's cabin, living area and changing room with continuous dimmer function
- Ceiling canopy with additional LED spotlights and indirect LED lighting
- · LED spot light with background lighting in the entrance area

*/ Heating technology

- Warm air outlets in living area, double floor, scooter garage and habitation door entrance
- · Underfloor heating effect due to heated climate storage double floor

chic c-line



We recommend that you consult your dealer about the price which applies at the point in time when the contract is concluded! ¹⁰⁵⁾





	T 4.	9 LE	T 5.0 QB
Base vehicle	Fiat Ducato	Mercedes-Benz Sprinter	Fiat Ducato
Standard chassis	AL-KO low frame 40 heavy	AL-KO low frame 415 CDI	AL-KO low frame 40 heavy
Base engine	Diesel 2.2 I (140 bhp / 103 kW)	Diesel 2.0 I (150 bhp / 110 kW)	Diesel 2.2 I (140 bhp / 103 kW)
Length / width / height (mm) 1) 2) 3)	7340 / 2270 / 2890	7500 / 2270 / 2945	7430 / 2270 / 2890
Wheel base (mm)	4143	4243	4143
Double floor height / Double floor storage compartment (mm)	220,	/ 460	220 / 460
Headroom in living area (mm)	19	80	1980
Rear garage interior height (mm)	12	00	1120 / 1240*
Door width / height rear garage at passenger side (mm)	1050	x 1140	1050 x 1100
Door width / height rear garage at driver side (mm)	1050	x 1140	1050 x 1100
Technically permissible gross vehicle weight (kg)	4250 / 4500 ¹	4200 / 4500 ¹	4250 / 4500 ¹
Weight in roadworthy condition (kg) 6) 7) 9)	3345	3385	3345
Unladen weight in series production condition (kg) 8)	3160	3200	3160
Max. towed load (kg) 10)	18	00	1800
Max. number of seats with 3-point safety belt as standard while driving standard		4	4
Sleeping locations (standard / optional)	2,	/ 3	2/3
Rear bed dimensions (mm)	2000 / 19	900 x 850	1950 x 1450
Seating group bed conversion dimensions (mm)**	1920 x 1	125 / 670	1920 x 1125 / 670
Fridge volume / of which freezer compartment (I)	153	/ 29	153 / 29
Heating system	Truma (Combi 6	Truma Combi 6
Fresh water volume (I) 52)	17	70	170
Waste water volume (I)	14	40	140
Battery capacity (Ah)	2 x	80	2 x 80
230 V / 12 V / USB sockets	4/1	1/2	4/1/2
Article no.	131270	131470	131280

 $^{^{\}scriptscriptstyle 1}$ Option with max. payload

^{*} with optional Pedelec scooter garage

 $^{{}^{**}}$ in conjunction with special equipment



Article no. 216070 216075

Article no.		216070	216075
Super package	Weight	Fiat	Mercedes- Benz
	kg	£	£
Chassis options			
Driver's cabin automatic air conditioning ³³⁾		470	-
THERMOTRONIC fully automatic air conditioning system 33)		-	3,070
Cruise control		Standard	455
Higher output alternator ⁴⁷⁾		185	185
92 litre fuel tank		-	400
Front axle with increased load bearing capability		-	430
Steering wheel with multifunctional buttons option (incl. leather gearshift with manual transmission)		-	375
Instrument cluster with colour display		-	470
Rain sensor		-	200
Electric handbrake		-	500
Thermally insulating glass with band filter at the windscreen		-	300
Driver's cabin comfort seats with tilt and height adjustment (front / rear)		505	505
Dashboard finish: Chrome ventilation grille		210	-
Driver's cabin blackout system, pleated material at side windows and windscreen		645	645
Crank-operated rear supports to prevent swaying in standing position		385	385
Main cabin options			
XL habitation door "premium two 2.0" (width 63 cm) with double locking, window and integrated insect screen		465	465
Central locking for driver's cabin doors and habitation doors, remote control with "coming home" function 17)		505	505
Scooter garage upgrade with needle felt, luggage nets		305	305
SOG toilet ventilation via roof chimney		325	325
Truma DuoControl CS 73)		385	385
Designer bar cabinet with glass holder and glass set above kitchen		375	375
USB socket in overhead storage cabinet above rear bed		100	100
Wiring for solar system		210	210
Wiring for satellite system		210	210
Wiring for reversing camera (single lens)		210	210
Pioneer 6.8" radio / moniceiver incl. DAB+, wiring for radio, roof antenna, speakers (4x) 80) 88)		960	960
Reversing camera system with single lens 100)		1,000	1,000
Total price of individual options		7,450	12,970
Package price	68	5,080	10,610
Your savings		2,370	2,360
210330 SURCHARGE Pioneer 9" media centre, incl. navigation, motorhome route guidance, DAB+ ¹⁹⁾	-	795	_
210335 SURCHARGE SURCHARGE MBUX 10.2" multimedia incl. navigation and DAB+ ⁵¹⁾	-2	_	3,165
210300 SURCHARGE Reversing camera with double lens and shutter instead of single lens ⁹⁷⁾	1	600	600
	_		

Article no. 216009

Fiat Infotainment package*	Weight	
	kg	£
Digital instrument cluster with colour display in dashboard 104)		✓
Leather steering wheel and gear lever, including multifunctional buttons		✓
Fiat 10,1" multimedia system incl. navigation, motorhome route guidance and DAB+ 51)		✓
Package price	2	2,430

^{*} The Fiat 10.1" multimedia system replaces the Pioneer 6.8" radio / moniceiver and is taken into consideration in the price. Fiat infotainment package not possible in conjunction with the Pioneer 9" media centre

Article nor		212511
Fiat driver assistance package (camera-based) 50)	Weight	
	kg	£
Active emergency braking assistant with pedestrian and cyclist detection		✓
Lane Departure Warning Assistant		✓
Rain and Light Sensor		✓
Traffic sign recognition		✓
Headlight Assistant		✓
Tyre inflation pressure sensors		✓
Package price	2	1,360



Article no. 212317

Mercedes-Benz driver's assistance package* 50)	Weight	
	kg	£
Active distance assistance DISTRONIC		✓
Active braking assistant		✓
Active alertness assistant		✓
Active lane departure warning assistant		✓
Headlight Assistant		✓
Road sign assistant		✓
Tyre inflation pressure monitoring system		✓
Package price	2	2,455

^{*} Only in conjunction with MBUX Multimedia 10.2" and 9G-Tronic

Article no. 210401

Living area TV package	Weight	
	kg	£
TV pull-out system in side seat bench ³⁶⁾		620
LED flat screen 24" ³⁹⁾		1,270
Total price of individual options		1,890
Package price	15	1,230
Your savings		660
210211 SURCHARGE Teleco Flatsat Classic 85 satellite system with CI slot ^{12) 23)}	28	2,585

Article no. 210730

Kitchen / coffee package	Weight	
	kg	£
Inverter for 12 V to 230 V, 1,800 Watt, mains priority circuit		1,700
Capsule coffee maker with connecting kit incl. pull-out system		360
Total price of individual options		2,060
Package price	12	1,760
Your savings		300

Article no. 210580 210584

Sleeping area TV package	Weight	Model 4.9 LE	Model 5.0 QB
	kg	£	£
TV cabinet in sleeping area with special TV pull-out system 36)		800	-
24" LED flat screen in sleeping area ^{23) 39)}		1,270	-
Wiring for TV connection incl. cable set in canopy and cover panel ³⁶⁾		-	255
24" LED flat screen in sleeping area incl. TV bracket, contact switch ^{23) 39) 86)}		-	1,700
Total price of individual options		2,070	1,955
Package price	18/13	1,430	1,350
Your savings		640	605
210212 SURCHARGE Teleco Flatsat Classic 85 satellite system with skew / twin LNB for second TV $^{12)}$ $^{23)}$	30	2,740	2,740



Article No.		£ incl. 20 % VAT	kg	T 4.9 LE	T 5.0 QB
	Fiat Ducato chassis				
310029	140 bhp / 103 kW engine, Euro 6d Final, 9G automatic torque converter transmission 10) 67)	3,470	15	0	0
	180 bhp / 132 kW engine, Euro 6d Final, 9G automatic torque converter transmission 10, 67)	7,390	15	0	0
330340	16 inch alloy rims, Fiat	775	-10	0	0
311810	Reinforced spring on front axle for optimal ride comfort ⁵⁷⁾	540	3	0	0
311815	AL-KO "ACS" High Performance front axle spring strut ⁵⁷⁾	1,300	-	0	0
330480	Increased load from 4,250 kg to 4,500 kg	300	-	0	0
330840	AL-KO Air Premium X2, full pneumatic suspension at rear axle 13)	3,995	45	0	0
330880	AL-KO Air Premium X4, full pneumatic suspension at rear and front axle 13) 20)	9,555	50	0	0
310630	Leather steering wheel and gear lever	270	-	•	•
310632	Multi-functional steering wheel (radio remote control via control buttons)	270	-	•	•
331615	Fiat full LED front headlights 44)	1,175	-	0	0
331614	Fog lights with cornering lights	220	2	0	0
310675	LED daytime driving light instead of standard daytime driving light 44)	385	-	0	0
	Mercedes-Benz Sprinter chassis				
310147	Engine variant 170 HP / 125 kW, Euro VI E (only in conjunction with automatic transmission) 99)	2,490	-	0	_
310402	9G-TRONIC automatic gearbox incl. hold function	3,035	30	0	_
330351	16-inch alloy wheels (black) with all-weather tyres 32)	1,305	-10	0	_
310467	Weight increase from 4,200 kg to 4,500 kg	300	-	0	-
331612	LED high-performance headlights	2,220	2	0	_
331613	Fog lights with cornering lights	350	1	0	-
	Other Fiat / Mercedes-Benz chassis options				
331341	AL-KO HY4 hydraulic supporting jack system at front and rear ⁴⁸⁾	7,200	70	0	0
311400	Removable tow bar	1,655	60	0	0
311430	Removable tow bar in conjunction with Pedelec scooter garage	1,995	50	-	0
	Main cabin exterior				
410160	Additional security lock in habitation door	325	1	0	0
410560	Aluminium roof awning frame, grey canvas, length: 4.5 m	1,630	45	0	0
410690	LED light strip at roof awning	305	5	0	0
410114	Patented Pedelec scooter garage, loading height of up to 124 cm ^{42) 66)}	435	15	-	0
410925	Push-in and transport system for 2 Pedelecs / E-bikes 71)	635	20	-	0
410760T	"Skyview" skylight with designer headliner above driver's cabin	1,200	15	0	0
	Electrical system				
510051	Lithium ion battery 90 Ah incl. battery computer and separate touch display 55)	1,655	-37.5	0	0
510052	2 nd Lithium ion battery 90 Ah, total 180 Ah, including battery computer ⁵⁵⁾	1,835	12.5	0	0
510081	Solar power system: 2 x 100 Watt ¹²⁾	1,730	20	0	0
510180	Inverter for 12 V to 230 V, 1,800 W with mains priority circuit	1,700	10	•	•
510255	Socket package with additional sockets (3 x 230 V, 2 x USB) 45)	430	3	0	0
	Carthago Security alarm system ³⁵⁾	915	5		0
		- 10			



Article No.		£ incl. 20 % VAT	kg	T 4.9 LE	T 5.0 QB
	Gas Water Miscellaneous				
610021		195	1	0	0
610120	Exterior gas connection behind double floor exterior storage compartment at passenger side	235	5	0	0
610140	Hot / cold exterior shower in scooter garage at drivers side	305	5	0	0
	Thetford C 260 toilet with ceramic insert and 3-stage filling level display	200	5	0	0
610500	Aluminium chequered floor for scooter garage ⁶⁶⁾	160	20	0	0
	Kitchen appliances				
550081	Tec-Tower fridge combination 153 with separate gas oven 75)	765	20	0	0
550067	Gas oven with grill function in kitchen base unit ³⁷⁾	925	12	0	0
550286	Capsule coffee maker with connecting kit incl. pull-out system	360	2	•	•
	Heating air conditioning				
650040		645	2	0	0
	Truma Combi 6E (additional electric heating element 2 x 900 Watt / 230 V) ⁶³⁾ Alde warm water heater, 230 V / gas operation with booster in driver's cabin ⁶³⁾	2,960	45	0	0
	Alde heat exchanger (use of engine heat)	1,030	13	0	0
	Truma Aventa Comfort roof-mounted air conditioning system 12) 14)	2,360	30	0	0
030200	Trutha Aventa Comort 1001-mounted all Conditioning System	2,300	30	U	
	Multimedia				
710029	Pioneer 9" media centre incl. navigation, motorhome route guidance, DAB+ 19)	1,360	_	0	0
710220	Pioneer 9" media centre incl. navigation, motorhome route guidance, DAB+ ¹⁹⁾ Reversing camera system with double lens and shutter at rear wall ¹⁰⁰⁾	1,600	- 7	0	0
710220 710502	Pioneer 9" media centre incl. navigation, motorhome route guidance, DAB+ ¹⁹⁾ Reversing camera system with double lens and shutter at rear wall ¹⁰⁰⁾ TV pull-out system in side seat bench ³⁶⁾	1,600 620	5		_
710220 710502 710547	Pioneer 9" media centre incl. navigation, motorhome route guidance, DAB+ ¹⁹⁾ Reversing camera system with double lens and shutter at rear wall ¹⁰⁰⁾ TV pull-out system in side seat bench ³⁶⁾ 24" LED flat screen for TV pull-out system ³⁹⁾	1,600 620 1,270	5 10		_
710220 710502 710547 910460	Pioneer 9" media centre incl. navigation, motorhome route guidance, DAB+ ¹⁹⁾ Reversing camera system with double lens and shutter at rear wall ¹⁰⁰⁾ TV pull-out system in side seat bench ³⁶⁾ 24" LED flat screen for TV pull-out system ³⁹⁾ Additional TV connection in sleeping area ^{25) 36)}	1,600 620 1,270 300	5 10 3		_
710220 710502 710547 910460 710481	Pioneer 9" media centre incl. navigation, motorhome route guidance, DAB+ ¹⁹⁾ Reversing camera system with double lens and shutter at rear wall ¹⁰⁰⁾ TV pull-out system in side seat bench ³⁶⁾ 24" LED flat screen for TV pull-out system ³⁹⁾ Additional TV connection in sleeping area ^{25) 36)} TV cabinet in sleeping area with TV pull-out system and connection set ³⁶⁾	1,600 620 1,270 300 800	5 10 3 12		_
710220 710502 710547 910460 710481 710477	Pioneer 9" media centre incl. navigation, motorhome route guidance, DAB+ ¹⁹⁾ Reversing camera system with double lens and shutter at rear wall ¹⁰⁰⁾ TV pull-out system in side seat bench ³⁶⁾ 24" LED flat screen for TV pull-out system ³⁹⁾ Additional TV connection in sleeping area ^{25) 36)} TV cabinet in sleeping area with TV pull-out system and connection set ³⁶⁾ Wiring for TV connection in sleeping area incl. cable set and cover panel	1,600 620 1,270 300 800 255	5 10 3 12 3		_
710220 710502 710547 910460 710481 710477 710470	Pioneer 9" media centre incl. navigation, motorhome route guidance, DAB+ ¹⁹⁾ Reversing camera system with double lens and shutter at rear wall ¹⁰⁰⁾ TV pull-out system in side seat bench ³⁶⁾ 24" LED flat screen for TV pull-out system ³⁹⁾ Additional TV connection in sleeping area ^{25) 36)} TV cabinet in sleeping area with TV pull-out system and connection set ³⁶⁾ Wiring for TV connection in sleeping area incl. cable set and cover panel 24" LED flat screen for TV cabinet in sleeping area ^{23) 25) 39) 87)}	1,600 620 1,270 300 800 255 1,270	5 10 3 12 3 10		_
710220 710502 710547 910460 710481 710477 710470	Pioneer 9" media centre incl. navigation, motorhome route guidance, DAB+ ¹⁹⁾ Reversing camera system with double lens and shutter at rear wall ¹⁰⁰⁾ TV pull-out system in side seat bench ³⁶⁾ 24" LED flat screen for TV pull-out system ³⁹⁾ Additional TV connection in sleeping area ^{25) 36)} TV cabinet in sleeping area with TV pull-out system and connection set ³⁶⁾ Wiring for TV connection in sleeping area incl. cable set and cover panel	1,600 620 1,270 300 800 255	5 10 3 12 3		_
710220 710502 710547 910460 710481 710477 710470	Pioneer 9" media centre incl. navigation, motorhome route guidance, DAB+ ¹⁹⁾ Reversing camera system with double lens and shutter at rear wall ¹⁰⁰⁾ TV pull-out system in side seat bench ³⁶⁾ 24" LED flat screen for TV pull-out system ³⁹⁾ Additional TV connection in sleeping area ^{25) 36)} TV cabinet in sleeping area with TV pull-out system and connection set ³⁶⁾ Wiring for TV connection in sleeping area incl. cable set and cover panel 24" LED flat screen for TV cabinet in sleeping area ^{23) 25) 39) 87)} 24" LED flat screen in sleeping area incl. TV bracket, contact switch ^{23) 39) 86)} Satellite systems	1,600 620 1,270 300 800 255 1,270 1,700	5 10 3 12 3 10 10		_
710220 710502 710547 910460 710481 710477 710470	Pioneer 9" media centre incl. navigation, motorhome route guidance, DAB+ ¹⁹⁾ Reversing camera system with double lens and shutter at rear wall ¹⁰⁰⁾ TV pull-out system in side seat bench ³⁶⁾ 24" LED flat screen for TV pull-out system ³⁹⁾ Additional TV connection in sleeping area ^{25) 36)} TV cabinet in sleeping area with TV pull-out system and connection set ³⁶⁾ Wiring for TV connection in sleeping area incl. cable set and cover panel 24" LED flat screen for TV cabinet in sleeping area ^{23) 25) 39) 87)} 24" LED flat screen in sleeping area incl. TV bracket, contact switch ^{23) 39) 86)} Satellite systems Teleco Flatsat Classic 85 satellite system with CI slot ^{12) 23)}	1,600 620 1,270 300 800 255 1,270	5 10 3 12 3 10		_
710220 710502 710547 910460 710481 710477 710470 710478	Pioneer 9" media centre incl. navigation, motorhome route guidance, DAB+ ¹⁹⁾ Reversing camera system with double lens and shutter at rear wall ¹⁰⁰⁾ TV pull-out system in side seat bench ³⁶⁾ 24" LED flat screen for TV pull-out system ³⁹⁾ Additional TV connection in sleeping area ^{25) 36)} TV cabinet in sleeping area with TV pull-out system and connection set ³⁶⁾ Wiring for TV connection in sleeping area incl. cable set and cover panel 24" LED flat screen for TV cabinet in sleeping area ^{23) 25) 39) 87)} 24" LED flat screen in sleeping area incl. TV bracket, contact switch ^{23) 39) 86)} Satellite systems	1,600 620 1,270 300 800 255 1,270 1,700	5 10 3 12 3 10 10	•	- - -
710220 710502 710547 910460 710481 710477 710470 710478	Pioneer 9" media centre incl. navigation, motorhome route guidance, DAB+ ¹⁹⁾ Reversing camera system with double lens and shutter at rear wall ¹⁰⁰⁾ TV pull-out system in side seat bench ³⁶⁾ 24" LED flat screen for TV pull-out system ³⁹⁾ Additional TV connection in sleeping area ^{25) 36)} TV cabinet in sleeping area with TV pull-out system and connection set ³⁶⁾ Wiring for TV connection in sleeping area incl. cable set and cover panel 24" LED flat screen for TV cabinet in sleeping area ^{23) 25) 39) 87)} 24" LED flat screen in sleeping area incl. TV bracket, contact switch ^{23) 39) 86)} Satellite systems Teleco Flatsat Classic 85 satellite system with CI slot ^{12) 23)}	1,600 620 1,270 300 800 255 1,270 1,700	5 10 3 12 3 10 10	• • • -	- - -
710220 710502 710547 910460 710481 710477 710470 710478	Pioneer 9" media centre incl. navigation, motorhome route guidance, DAB+ ¹⁹⁾ Reversing camera system with double lens and shutter at rear wall ¹⁰⁰⁾ TV pull-out system in side seat bench ³⁶⁾ 24" LED flat screen for TV pull-out system ³⁹⁾ Additional TV connection in sleeping area ^{25) 36)} TV cabinet in sleeping area with TV pull-out system and connection set ³⁶⁾ Wiring for TV connection in sleeping area incl. cable set and cover panel 24" LED flat screen for TV cabinet in sleeping area ^{23) 25) 39) 87)} 24" LED flat screen in sleeping area incl. TV bracket, contact switch ^{23) 39) 86)} Satellite systems Teleco Flatsat Classic 85 satellite system with CI slot ^{12) 23)} Teleco Flatsat Classic 85 satellite system with Skew / Twin LNB for second TV ^{12) 23)}	1,600 620 1,270 300 800 255 1,270 1,700	5 10 3 12 3 10 10	• • • -	- - -
710220 710502 710547 910460 710481 710477 710478 750041 750046	Pioneer 9" media centre incl. navigation, motorhome route guidance, DAB+ ¹⁹⁾ Reversing camera system with double lens and shutter at rear wall ¹⁰⁰⁾ TV pull-out system in side seat bench ³⁶⁾ 24" LED flat screen for TV pull-out system ³⁹⁾ Additional TV connection in sleeping area ^{25) 36)} TV cabinet in sleeping area with TV pull-out system and connection set ³⁶⁾ Wiring for TV connection in sleeping area incl. cable set and cover panel 24" LED flat screen for TV cabinet in sleeping area ^{23) 25) 39) 87)} 24" LED flat screen in sleeping area incl. TV bracket, contact switch ^{23) 39) 86)} Satellite systems Teleco Flatsat Classic 85 satellite system with CI slot ^{12) 23)} Interior	1,600 620 1,270 300 800 255 1,270 1,700 3,000 3,315	5 10 3 12 3 10 10	0	
710220 710502 710547 910460 710481 710477 710478 750041 750046	Pioneer 9" media centre incl. navigation, motorhome route guidance, DAB+ ¹⁹⁾ Reversing camera system with double lens and shutter at rear wall ¹⁰⁰⁾ TV pull-out system in side seat bench ³⁶⁾ 24" LED flat screen for TV pull-out system ³⁹⁾ Additional TV connection in sleeping area ^{25) 36)} TV cabinet in sleeping area with TV pull-out system and connection set ³⁶⁾ Wiring for TV connection in sleeping area incl. cable set and cover panel 24" LED flat screen for TV cabinet in sleeping area ^{23) 25) 39) 87)} 24" LED flat screen in sleeping area incl. TV bracket, contact switch ^{23) 39) 86)} Satellite systems Teleco Flatsat Classic 85 satellite system with CI slot ^{12) 23)} Teleco Flatsat Classic 85 satellite system with Skew / Twin LNB for second TV ^{12) 23)} Interior linea progressiva world of style ⁷⁸⁾	1,600 620 1,270 300 800 255 1,270 1,700 3,000 3,315	5 10 3 12 3 10 10	0	
710220 710502 710547 910460 710481 710477 710478 750041 750046 810026 810100	Pioneer 9" media centre incl. navigation, motorhome route guidance, DAB+ ¹⁹⁾ Reversing camera system with double lens and shutter at rear wall ¹⁰⁰⁾ TV pull-out system in side seat bench ³⁶⁾ 24" LED flat screen for TV pull-out system ³⁹⁾ Additional TV connection in sleeping area ^{25) 36)} TV cabinet in sleeping area with TV pull-out system and connection set ³⁶⁾ Wiring for TV connection in sleeping area incl. cable set and cover panel 24" LED flat screen for TV cabinet in sleeping area ^{23) 25) 39) 87)} 24" LED flat screen in sleeping area incl. TV bracket, contact switch ^{23) 39) 86)} Satellite systems Teleco Flatsat Classic 85 satellite system with Cl slot ^{12) 23)} Teleco Flatsat Classic 85 satellite system with Skew / Twin LNB for second TV ^{12) 23)} Interior linea progressiva world of style ⁷⁸⁾ Carpet for living area	1,600 620 1,270 300 800 255 1,270 1,700 3,000 3,315	5 10 3 12 3 10 10 28 30	0	



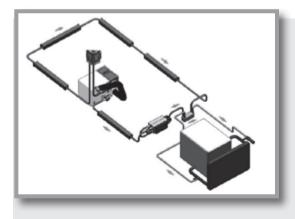
Article No.		£ incl. 20 % VAT	kg	T 4.9 LE	T 5.0 QB
	Living area materials				
850600	Barcelona (23) – Antara / fabric combination	Standard	-	Χ	X
850610	Venezia – Antara / fabric combination	Standard	-	Χ	Χ
850700	Malaga – textile leather fabric combination	370	3	0	0
850640	Davos – textile leather / fabric combination	370	3	0	0
850710	Ivory part leather – leather / fabric combination	1,300	7	0	0
850720	Macchiato part leather (23) – leather / fabric combination	1,300	7	0	0
850670	Ivory Supreme part leather – leather/fabric combination	2,000	7	0	0
850680	Sand Supreme part leather – leather/fabric combination	2,000	7	0	0
850690	Ivory leather	3,200	10	0	0
850730	Sand leather	3,200	10	0	0
850740	Macchiato leather	3,200	10	0	0
850501	World of sleeping & decoration set: decorative cushions, bed throw, fitted sheet set ²⁶⁾	360	7	0	0

Hints and additional equipment information



Truma DuoControl CS with crash sensor, automatic changeover and de-icing function

The Truma DuoControl CS is a safety gas pressure regulator with a crash sensor for two gas bottles. If the operating bottle is empty, the system automatically switches to the reserve bottle. Thanks to the integrated crash sensor, the DuoControl CS is optimal for safe operation of gas-powered devices while driving. In the event of an accident, the crash sensor even reacts at slow collision speeds of 15 to 20 km/h. for example. The gas supply is interrupted immediately before damage to the lines and devices can occur. This means: relaxed arrival, a feeling of well-being and safety for all.



Alde heat exchanger

The cooling system of the vehicle engine can be used to heat the living area with the optional heat exchanger in conjunction with the Alde central heating system. In order to do this, all you need to do is set the required room temperature on the room thermostat and start the circulation pump of the heating system.

The heating can also operate in the reverse direction using the circulation pump of the basic vehicle. In this case, the main cabin heating acts as engine pre-heating, whereby the central heating system heats the cooling system of the vehicle engine.

Hints and additional equipment information



Patented Pedelec scooter garage, with loading height extension of up to 124 cm in conjunction with push-in and transport system

Two advantages in one with Carthago queen-size bed models:

- 1. Large Pedelec scooter garage with low, conveniently accessible queen-size bed in the rear at same time
- 2. Loading height extension

The solution: because the bottom edge of the bed can be swivelled upwards and there is a recess in the floor, bikes with a handlebar height of 124 cm can be transported. The push-in and transport system makes loading child's play. With the additional cover panel, the Pedelec scooter garage can also be used as a level garage floor.



Dometic Waeco - reversing camera with double lens and shutter on the rear panel

A compact colour double camera with CMOS image sensor provides an optimum view and reverse view whilst driving, and has a series of practical characteristics for everyday in the premium class motorhome. It includes the 140° diagonal viewing angle for reversing and a viewing angle of 46° with the long-distance viewing camera, for example. This model also has a motorised protection flap, an extended temperature range of -30 °C to 70 °C and a separate LED window (no dazzling at night-time). The display of distance markers (3 lines) on the monitor and the microphone integrated in the camera also help when reversing.



Carthago Security alarm system with ultrasonic sensors and gas warner

The Carthago Security alarm system gives you the best possible protection from unwanted visitors and burglars during your holiday: It contains interior monitoring using ultrasonic sensors and a switch for activation and deactivation. The scooter garage hatches (at the driver and passenger sides), the driver's door, the habitation door and the storage compartment hatches (at the driver and passenger side) are monitored using reed contacts. The bonnet is monitored by a door contact switch. The siren, which can be triggered using a handheld transmitter in the event of an alarm or a panic alarm, is safeguarded by an emergency power supply. Propane, butane and anaesthetic gas are also reliably detected using a gas an auxiliary sensor. Other functions are the actuation of the vehicle's own central locking and a 1-way immobiliser. The alarm system is activated and deactivated using the remote control.

General Notes

- The price information shown includes the legally applicable rate of VAT of 20 % and excludes shipping and transport costs
- Some special features can not be installed in all layouts. Your Carthago dealer will be pleased to inform you about installation and technical details regarding the model you choose
- Some vehicles are shown with special features which are available at extra cost
- This information is subject to price, design and equipment modifications and also errors. The details relating to scope of supply, appearance and performance comply with the status at the time of printing
- If our suppliers change product designations during the season, we reserve the right to deliver a part type of equivalent value
- The statutory rate of VAT that is valid at the time of delivery shall apply. All prices are non-binding recommended prices ex factory. In the case of price adjustments by sub-contractors or basic vehicle manufacturers, the prices will be modified accordingly
- Weight information is approximate. Deviations in weight of up to 5 % are possible and permitted
- Mattress sizes can differ from the specified bed dimensions
- Special features always increase the empty weight and reduce the remaining load capacity
- Prices for optional extras apply to installation ex works (not to retrofitting). These extras must be ordered in good time before the vehicle goes into production! Information about this can be obtained from your Carthago dealer directly
- The installation of optional extras can result in loss of storage space
- The option of mounting solar energy and satellite systems depends on the occupation of the roof area

- Any change of the condition of your vehicle as it left the factory can negatively affect driving quality and road worthiness
- Any structural alteration to the vehicle renders liability claims void. The same applies if the customer makes changes to the paintwork / colour of body components
- Deviations from the textures and colours in the illustrations are permitted in as far as they are due to the nature of the materials used and/or are usual in the trade. The same applies to technical changes to the vehicle as long as the overall product quality remains the same or is improved, and the intended use is not affected
- It is possible that inferior-quality clothing can leave marks on the seat covers. This
 means that the seat covers are discoloured or the dye from the fabrics rubs off.
 We do not accept any liability for this kind of discolouration
- We recommend always using Carthago extras and having them installed in our factory. We do not accept any liability for damage caused by products not approved by Carthago or by non-permitted alterations. This applies in particular to the installation of parts by workshops not authorised by Carthago. For this reason, please always have all repairs and retrofits carried out by authorised Carthago dealers, and insist on original Carthago accessories
- The water supply system complies with latest technology according to DIN 2001-2

- 1) Total vehicle length is the measurement between the front skirt and the rear end
- 2) Total vehicle width corresponds to the measurement from outer wall to outer wall (wheel arches at the side, approx.: + 100 mm).
- Height changes depending on installation of certain optional accessories. The vehicle height with the Fiat chassis light / heavy / double axle can differ by
- The number of people quoted depends on weight and axle load capacity. It can be reduced with the installation of extras and special features. The number quoted relates to a vehicle weight in the series production condition, and specifies the maximum number of persons that can be seated during travel. Depending on the model, this can only be achieved with a weight increase. The technically permitted total weight and the axle load capacities must not be exceeded.
- The payload is fundamentally dependent on the weight in the ready-to-travel condition. It is reduced by the installation of extras/special features. It also requires a corresponding load distribution depending on the load capacity of the
- The weight in a roadworthy condition is determined by the implementing ordinance (EU) no. 2021/535 incl. basic equipment (driver 75 kg, 90 % fuel, 20 I fresh water, 1 aluminium gas bottle and electrical connecting cables) in the standard configuration. The weight in roadworthy condition changes due to the installation of accessories and special equipment.
- The unladen weight specifies the vehicle weight with standard equipment, 8) without driver, fuel, fresh water, gas bottle and electrical connecting cables
- Weight deviations of up to 5 % are possible and permitted.
- 10) The maximum towed load depends on the total towed weight of the vehicle. The towed load reduces to 1,800 kg with the Fiat Ducato f40 heavy. The trailer load basically depends on thetotal towing weight: Fiat Ducato AL-KO 6,000 kg, Mercedes-Benz Sprinter AL-KO 5,880 kg. Fiat Ducato f40 heavy option, including 16 inch steel wheels.
- Child seats with restraint systems must not be installed on the passenger seat.
- Mounting capability depends on the roof area occupancy. The height of the habitation changes by 130 mm with the optional satellite system and roof-mounted air conditioning system.
- Full pneumatic suspension at rear axle with raise / lower function. Lowering 13) the rear axle pneumatic suspension when the rear supports are extended can damage the vehicle undercarriage.
- The standard roof-mounted fan in the kitchen area is omitted from the chic c-line model range if the roof-mounted air conditioning system option is select-
- Central locking can be operated via the radio transmitter in the ignition key. "Coming home" function: Activation of the awning light/driver's cabin door 17) lighting via the remote control in the main key, with automatic switch-off delay.
- Pioneer media centre with touch screen in driver's cabin, wireless Apple Car-19) Play / Android Auto, Bluetooth, USB interface for connecting portable devices (coachbuilt: monitor function for optional reversing camera). not possible in conjunction with Mercedes-Benz chassis.
- Full pneumatic suspension with automatic levelling. The overall height of the 20) vehicle increases by 30 mm.
- Omission of Mini-Heki skylight in kitchen area. 22)
- If a satellite system and an additional LED flat screen in the sleeping area is se-23) lected, only the satellite system with TWIN can be ordered (for two TV devices).
- Additional TV connection option not possible in conjunction with option 710470 24" LED flat screen, since this is already included. 25)
- Carthago world of sleeping & decoration set consisting of one or three decora-tive cushions (model-dependent), a Jacquard bed throw with woven-in Cartha-26) go logo and a fitted sheet set to match the respective model.
- The rear axle load increases to 2,500 kg if 16 inch alloy wheels are selected.
- In the event of unfavourable conditions, manual readjustment of the air conditioning system may be necessary.
- Option Carthago Security alarm system, including ultrasonic sensors in living area, door and scooter garage contact switch, panic alarm function, indicator activation and gas sensor for anaesthetic, propane and butane gas. The legal 35) recognition of the alarm system by insurance companies is regulated differently depending on the country and cannot be guaranteed by the manufacturer.
- Incl. connection set: Coaxial cable, antenna socket, 12 V socket.
- No drawers in the kitchen base cabinet (quantity depends on the model). Dimensions of oven in kitchen block (in mm): Height 445×100 Width 445×100 Midth 445×1000 Midth 445×1000 Midth 445×1000 Midth 445×100 490. Not possible in conjunction with the Tec-Tower option.
- 38) The Midi-Heki above the seating group is omitted if electric central drop-down bed option is selected. Headroom beneath central drop-down bed: 1.84 m.
- TV with DVB-T2 tuner receiver (incl. USB, HDMI, Full HD). Televisions changing 39) to Smart TV from Q1 2023.
- 42) If the Pedelec scooter garage option is selected, the waste water tank volume changes to 110 litres, the fresh water volume of the chic c-line changes to 160 I, and the scooter garage load capacity is reduced by 100 kg. Not possible in conjunction with aluminium chequered floor for scooter garage.
- LED daytime driving lights option not possible in conjunction with Fiat Full LED headlights, since this is already included.
- Position: Lounge seating area (230 V, USB), sleeping area rear overhead com-45) partment (230 V, USB), scooter garage (230 V). The charge booster is incorporated between the alternator and the starter and
- also the main cabin battery, and ensures that the alternator generates power during travel until the batteries are charged.

- With option HY4 hydraulic supporting jack system, the mechanical support jacks are omitted. Option HY4 hydraulic supporting jack system with automatic levelling.
- When selecting a driver's assistance package, there is a cut out for the camera casing in the camera position area (top centre) for the driver's cabin blackout
- Multimedia system (Mercedes-Benz: 10.2" display; Fiat: 10.1" display), Bluetooth connectivity with audio streaming and hands-free function, Smartphone 51) integration via Android Auto or Apple CarPlay, USB interface for connecting portable devices. Mercedes-Benz: Vehicle weights and vehicle dimensions cannot be stored separately in the navigation system.
- The specified fresh water volume already includes the volume of the boiler.
- 54) The supplied roof antenna in the Mercedes-Benz variant also contains a GPS function.
- The optional lithium ion batteries replace the standard gel battery/batteries. 55) The battery status display can be accessed via a free app and touch display with 18 A automatic charger.
- Reinforced spring on front axle for optimum ride comfort not possible in conjunction with AL-KO "ACS" High Performance front axle spring strut Option "skyview" skylight incl. indirect LED lighting not possible in conjunction
- 60) with central drop-down bed above lounge seating area.
- Truma Combi 6E option not possible in conjunction with Alde warm water heat-63) ing option.
- 64) Designer bar cabinet with holder for two Carthago wine glasses and two Carthago long drink glasses.
- The collision braking system automatically triggers braking in the event of a collision in order to prevent or lessen the effects of a possible secondary collision.
- 66) Aluminium chequered floor option not possible in conjunction with Pedelec scooter garage.
- 67) 4-cylinder engine with 2.2 litre engine, 140 HP: 350 / 380 Nm, 180 PS engine: 380 / 450 Nm.
- 9G automatic torque converter transmission with Fiat Ducato f35 only possible in conjunction with 16 inch steel wheels or 16 inch alloy wheels option.
- 69) The foot pedal for adjusting the table is omitted in the option with the lounge seating area with a lowerable table top which can be converted into a sleeping berth. The lever for adjusting the table is beneath the table top in this variant.
- Push-in and transport system option for 2 Pedelecs/E-bikes only in conjunction 71) with Pedelec scooter garage.
- Truma DuoControl CS with crash sensor, automatic changeover and de-icing function option.
- Tec-Tower fridge combination 153 l option, with door that opens at both sides, separate freezer compartment and gas oven. Not possible in conjunction with gas oven in kitchen base unit option.
- casablanca world of style: Noble Cherry furniture decor with overhead cabinet doors with bicolor look in high-gloss ivory.
- linea progressiva world of style: Golden acacia furniture decor in bicolor look with overhead cabinet doors in high-gloss ivory, overhead cabinet underside in matt pearl white.
- Radio/moniceiver option with touch screen in driver's cabin, Bluetooth and USB interface for connecting portable devices (coachbuilt: monitor function for optional reversing camera).
- 24" LED flat screen incl. TV bracket, loudspeakers and integrated contact switch wirelessly integrated in television wall for sleeping area (only in conjunction with connecting set)
- 87) 24" LED flat screen in sleeping area integrated into the furniture design (only in
- sleeping area TV package)
 Speakers in driver's cabin (2x) and lounge seating area (2x), DVB-T2 reception.
- It is recommended to order the gas filter in conjunction with the Truma Duo-Control CS option, since the manufacturer of the Truma DuoControl invalidates the warranty if the gas pressure regulator and valves become defective or damaged because of oil or other foreign materials in the liquid gas. Not in conjunction with the MBUX 10.2" option.
- 4-cylinder engine with 2.0 l, max. 400 Nm.
- 100) Reversing camera system in conjunction with Fiat infotainment package and MBUX 10.2" digital instead of analogue, and only available as single lens.
- Kitchen / coffee package or voltage converter option with c-tourer only possible in conjunction with an additional battery (gel / lithium).
- 104) Digital instrument cluster with colour display in dashboard for optimum networking with the Fiat 10.1" multimedia system for displaying 3D navigation maps and driver assistance systems.
- 105) The prices are recommended retail prices. Because of the cost and price developments on the procurement markets, which are extremely volatile and can therefore not be calculated over the long term, the right is reserved to adjust our prices to our dealers and also make an appropriate price adjustment to our recommended retail prices. Of course, we endeavour to pass on appropriate pricing to the market at all times. You are advised to consult your dealer about the price that applies at the point in time when the contract is concluded.

Carthago Reisemobilbau GmbH Be the first to get all of the news about Carthago! You can www.carthago.com register for the newsletter at carthago chic c-line c-tourer T chic c-line T

Notes concerning the details in this price list: All previous price list become invalid when this price list appears. Changes may occur during the model year after the editorial deadline of this printed document in July 2022. The manufacturer reserves the right to make structural and design changes that become necessary, provided they are in the interest of technical progress and are reasonable for the customer, plus changes to equipment, differences in colour combinations or individual colour shades, material quality differences and changes to the scope of delivery on the part of the manufacturer. This also applies to colour differences on basic vehicles, insofar as they are a result of changes made by the basic vehicle manufacturer. Please consult your dealer for detailed advice concerning the status of the current product or series.

The information about the scope of delivery, appearance, performance, dimensions and weights of the vehicles (differences within the scope of the factory tolerances (+/- 5% max.) are possible and permissible) corresponds to the state of knowledge at the time of going to print. Please note that some of the vehicles are depicted with special equipment for which an additional charge applies. In some cases they are shown with equipment features that do not correspond to the series production version and are also not available as special equipment.

Prior written consent from Carthago Reisemobilbau GmbH is required for the reprinting of this publication or extracts thereof. The information in this publication is compliant with the German StVO and StVZO (road traffic and road traffic licensing regulations). No liability accepted for errors and/or misprints.